## Dose Considerations for a Site Boundary for Surface Operations at a Deep Geological Repository

Waste Management, Decommissioning and Environmental Restoration for Canada's Nuclear Activities

Toronto, Ontario

September 11-14, 2011

Dr Erik Kremer Senior Engineer, Repository Safety

# nwmo

NUCLEAR WASTE MANAGEMENT ORGANIZATION SOCIÉTÉ DE GESTION DES DÉCHETS NUCLÉAIRES

### **Presentation Overview**

- » Study Objective
  - Develop a method for determining the minimum Site Boundary required to ensure public dose remains below regulatory limits
- » Contents
  - Context of the Study
  - Study Objectives
  - Reference Assumptions
  - Scope of the Study
  - Hypothetical Public Dose Consequences
  - Summary
- » Study Conclusion
  - Based on the reference assumptions, current conceptual design, and methodology in this study, radiological consequences would not require setting a site boundary

### **Context of the Study**



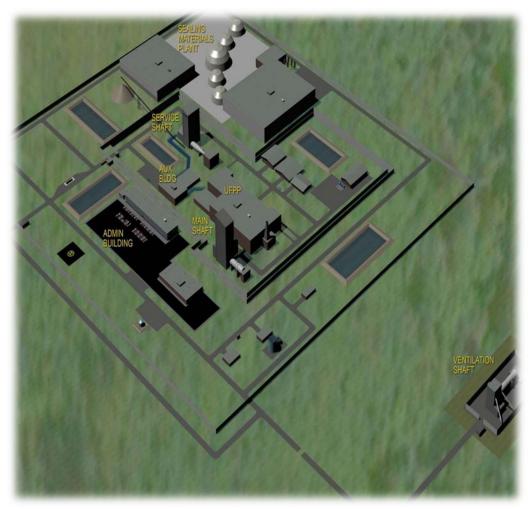
The Deep Geological Repository (DGR) will be a self-contained complex.

Surface facilities will include a Protected Area, containing all handling and storage of used nuclear fuel.


Irradiated Fuel Transportation Casks (IFTCs) will be received at the Used Fuel Packaging Plant (UFPP).

Each IFTC carries two used fuel modules, containing 192 used fuel bundles in total.

At the UFPP, used fuel will be transferred from IFTCs to Used Fuel Containers (UFCs); UFCs will then be transferred underground for placement in the repository.



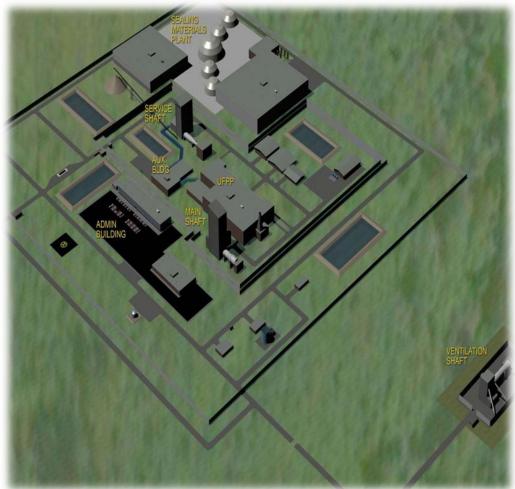
### **Study Objectives**



Develop a method for determining the minimum Site Boundary required to ensure public dose remains below regulatory limits

Define assumptions characterising

- Nuclide release rates
  - Surface contamination
  - Corrosion
  - Fuel sheath defects
- Conditions within IFTCs
- Used fuel handling at the UFPP
- UFPP containment efficiency
- Define appropriate parameters for
- Environmental dispersion
- Biosphere pathways
- Human receptor characteristics



### **Reference Assumptions**

**Used Nuclear Fuel** 

- Standard 37-element CANDU® fuel bundle
- 30 years out-of-reactor

Irradiated Fuel Transportation Casks

- IFTCs contain 2 modules each
- 625 IFTCs will be received annually

**Used Fuel Containers** 

- UFCs contain 3 fuel baskets each
- Baskets contain 120 bundles each
- 333 UFCs will be filled and placed in the repository annually



### **Reference Assumptions**

#### **Biosphere**

Pathway analyses and receptor modelling were performed as outlined in guidelines N288.1 and N288.2 of the Canadian Standards Association

Assumed a representative meteorology

DGR was conservatively assumed to be situated within farming lands, near a small lake





Consider the Operational Phase of the DGR

- Base Case: 3.6 million used CANDU® fuel bundles delivered over 30 years
- Operating capacity of 120,000 bundles per year

**Define Normal Operating conditions** 

- Based on the current conceptual DGR design
- Use conservative assumptions

Identify Anticipated Operational Occurrences (AOOs), non-typical but possible

- Maximum frequency of expected occurrence = at least once every 100 years

Propose Design Basis Accidents (DBAs), with bounding radiological impact

- Maximum frequency of expected occurrence = at least once every 10,000 years

### Normal Operations

#### **Design Performance**

- Interior of IFTCs are dry
- IFTCs spend 2 days in transit
- 1% of fuel bundles contain a defect
- 4 fuel modules in module handling cell
- 4 fuel baskets in fuel handling cell

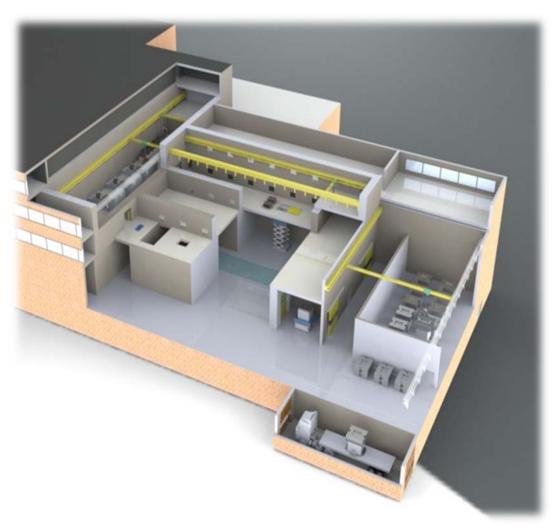
#### Anticipated Operational Occurrences

#### Scenario 1

- IFTCs spend 14 days in transit
- 5% of fuel bundles contain a defect
- 8 fuel modules in module handling cell
- 8 fuel baskets in fuel handling cell Scenario 2
- Scenario 1 +
- Interior of IFTCs are wet

#### Scenario 3

- Scenario 1 +
- HEPA filter failure, undetected for 7 days



### Normal Operations

#### **Design Performance**

- Interior of IFTCs are dry
- IFTCs spend 2 days in transit
- 1% of fuel bundles contain a defect
- 4 fuel modules in module handling cell
- 4 fuel baskets in fuel handling cell

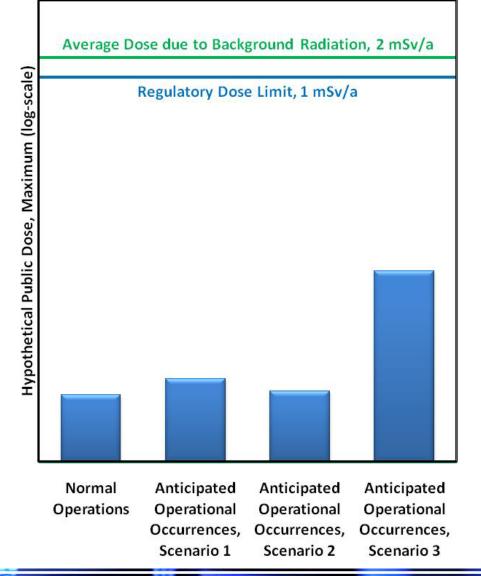
#### Anticipated Operational Occurrences

#### Scenario 1

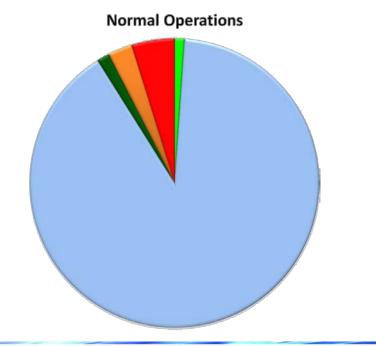
- IFTCs spend 14 days in transit
- 5% of fuel bundles contain a defect
- 8 fuel modules in module handling cell
- 8 fuel baskets in fuel handling cell Scenario 2
- Scenario 1 +
- Interior of IFTCs are wet

#### Scenario 3

- Scenario 1 +
- HEPA filter failure, undetected for 7 days



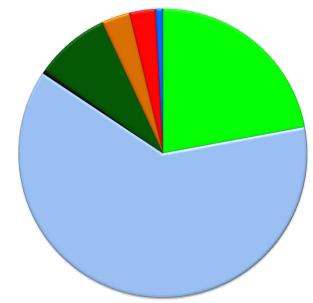
Estimating emissions due to each step in the fuel handling sequence allows assessment of their individual contributions to chronic dose.




#### Releases within IFTCs

- Undetected defects
- Surface contamination
- Surface corrosion
  - Releases during handling
- Undetected defects
- Surface contamination
- Fuel element rupture
- Module storage pool

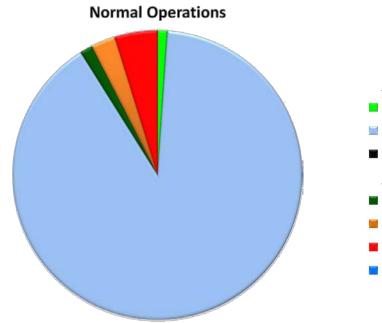
#### Anticipated Operational Occurrences, Scenario 1






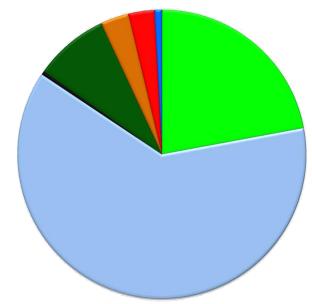
Iterations of assessment and review can lead to

- better estimates of emissions, improved understanding of emission sources,
- gauging relative impacts of design parameters, improving design to reduce emissions
- guidance for implementing the ALARA principle (As Low As Reasonably Achievable)
- defining check points and benchmarks for monitoring programs





- Undetected defects
- Surface contamination
- Surface corrosion
  - Releases during handling
- Undetected defects
- Surface contamination
- Fuel element rupture
- Module storage pool



#### Anticipated Operational Occurrences, Scenario 1

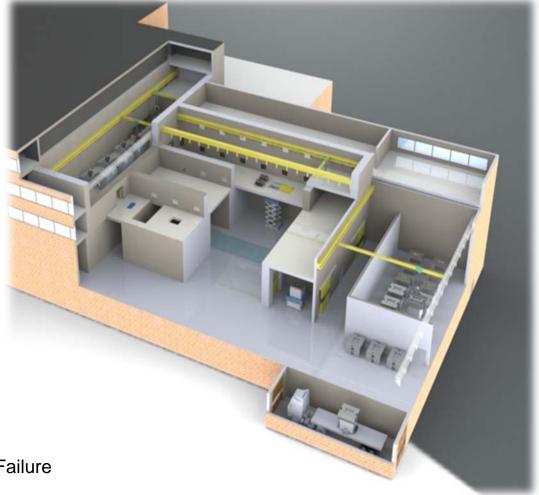
#### Design Basis Accidents

#### Scissor Lift Failure

- IFTC drops, containing 2 fuel modules
- 10% of fuel elements breach
- Produces mixture of radioactive gas and particles
- HEPA filter operates as designed:
  - 99.97% of particles retained
  - Gases escape
- Without HEPA filtration:
  - All particles and gases escape

#### Module Crane Failure

- Fuel module drops on second fuel module
  - Impacts 2 fuel modules
  - Consequences same as Scissor Lift Failure

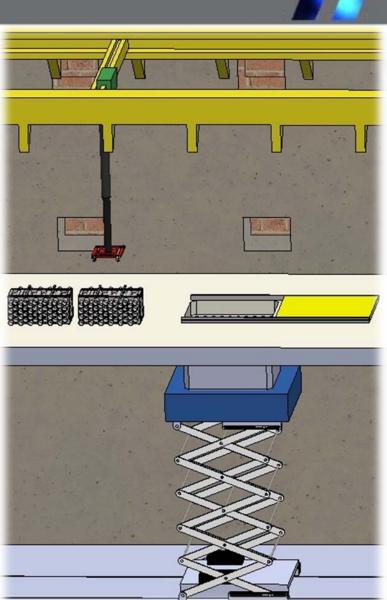




### **Design Basis Accidents**

### Scissor Lift Failure

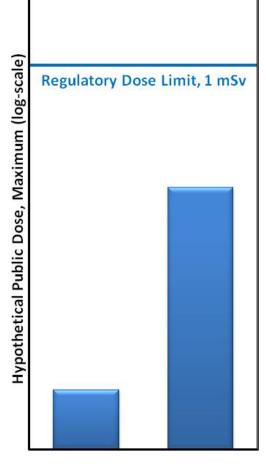
- IFTC drops, containing 2 fuel modules
- 10% of fuel elements breach
- Produces mixture of radioactive gas and particles
- HEPA filter operates as designed:
  - 99.97% of particles retained
  - Gases escape
- Without HEPA filtration:
  - All particles and gases escape
- Module Crane Failure
- Fuel module drops on second fuel module
  - Impacts 2 fuel modules
  - Consequences same as Scissor Lift Failure



#### Design Basis Accidents

#### Scissor Lift Failure

- IFTC drops, containing 2 fuel modules
- 10% of fuel elements breach
- Produces mixture of radioactive gas and particles
- HEPA filter operates as designed:
  - 99.97% of particles retained
  - Gases escape
- Without HEPA filtration:
  - All particles and gases escape
- Module Crane Failure
- Fuel module drops on second fuel module
  - Impacts 2 fuel modules
  - Consequences same as Scissor Lift Failure




Design Basis Accidents Design Basis Accidents, without HEPA filtration





- Environmental pathway analyses and receptor modelling were performed as outlined in guidelines N288.1 and N288.2 of the Canadian Standards Association
- » Methodology developed based on conservative assumptions
  - Hypothetical emissions due to normal operations and AOOs result in a public dose well below the regulatory dose limit
  - Hypothetical Design Basis Accidents, both with and without concurrent HEPA filter failure, result in a public dose well below the regulatory dose limit
  - Based on the reference assumptions, current conceptual design, and methodology in this study, radiological consequences would not require setting a site boundary
  - A site boundary could be set for non-radiological reasons



- » Dr Nava Garisto and her team at SENES Consulting performed the pathway analyses and receptor modelling for this project.
- » Jorge Villagran derived source terms for similar earlier assessments – this project has benefited substantially from his work.